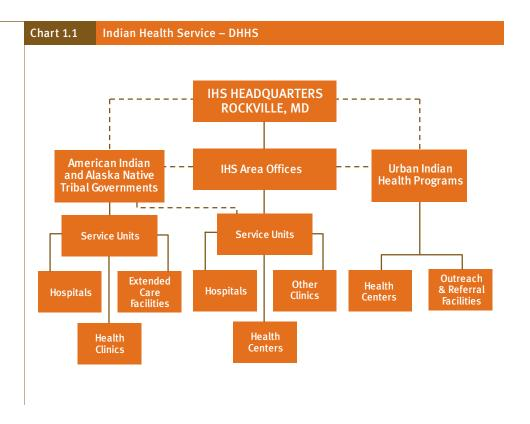
# PART 1: INDIAN HEALTH SERVICE STRUCTURE

The Indian Health Service is composed of twelve regional administrative units called Area Offices. Some of the health programs are operated by Tribes, and there are a limited number of projects to serve Indians living in urban areas.

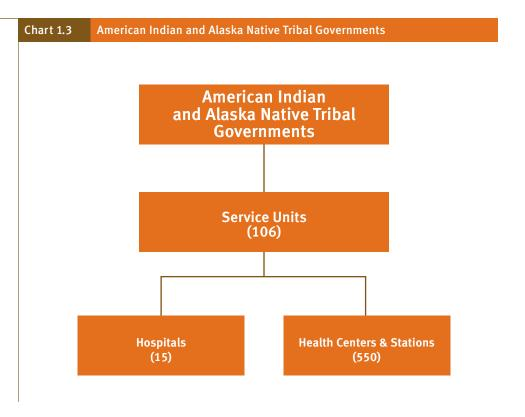


There were 57 Indian Health Service-operated service units that administered 31 hospitals and 83 health centers, school health centers, and health stations as of October 1, 2006.



# PART 1: INDIAN HEALTH SERVICE STRUCTURE

There were 106 Tribally operated service units that administered 15 hospitals and 550 health centers, school health centers, health stations, and Alaska village clinics as of October 1, 2006.



There were 36 Urban Indian Health Programs as of August 1, 2007. The Urban Indian programs include full ambulatory care, limited ambulatory care, referral, and demonstration programs.



Indian Health Service operated 31 hospitals, 50 health centers, 2 school health centers, and 31 health stations as of October 1, 2006. Tribes can operate a facility under a P.L. 93-638 self-determination contract (Title I) or self-governance compact (Title V). Tribes operated 15 hospitals (Title I, 1 hospitals and Title V, 14 hospitals), 254 health centers (Title I, 122 and Title V, 132), 18 school health centers (Title I, 15 and Title V, 3), 112 health stations (Title I, 60 and Title V, 52), and 166 Alaska village clinics (Title I, 8, Title V, 149, and Other, 9).

#### Chart 1.5 Number of Facilities Operated by IHS and Tribes as of October 1, 2006

Type of Facility			TRIBAL				
	Total	IHS	Total	I	V	Other	
Hospitals	46	31	15	1	14		
Ambulatory Facilities	633	83	550	205	336	9	
Health Centers	304	50	254	122	132	_	
School Health Centers	20	2	18	15	3	_	
Health Stations	143	31	112	60	52	_	
Alaska Village Clinics	166	_	166	8	149	9	

I—operated under Title I, P.L. 93-638 Self-Determination Contracts
V—operated under Title V, P.L. 106-260 Tribal Self-Governance Amendment of 2000
Other—operated by a local government, not a tribe, for some Alaska Native villages through a standard procurement contract

# PART 1: INDIAN HEALTH SERVICE STRUCTURE

The Indian Health Service budget (appropriations and collections) has increased 189 percent from FY 1990 to FY 2006. However, in constant 2001 dollars, the budget has only increased 58 percent.

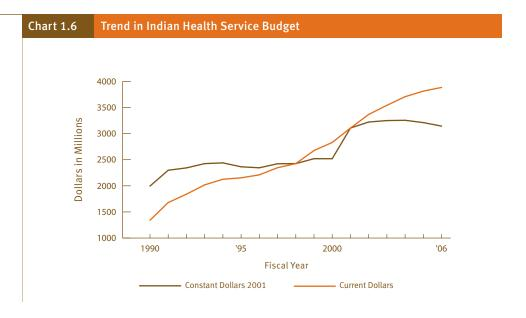


Table 1.6 Trend in Indian Health Service Budget

(Dollars in Thousands)

FY 1990	FY 1991	FY 1992	FY 1993	FY 1994	FY 1995	FY 1996	FY 1997	FY 1998
1,031,072	1,235,481	1,276,185	1,251,660	1,325,462	1,370,421	1,417,641	1,368,639	1,476,854
77,630	89,978	64,951	70,011	74,464	77,032	78,018	79,346	82,770
13,049	15,687	17,195	20,965	22,834	23,349	23,360	24,768	25,288
9,540	13,380	19,205	26,092	27,406	27,479	26,271	28,270	28,720
2,562	4,235	5,038	5,161	5,285	5,048	2,348	2,348	2,348
44,484	52,406	49,029	48,659	49,471	49,709	49,260	133,088	47,386
-	-	-	1,884	4,980	8,594	9,104	9,090	9,106
			100,558	136,186	145,460	154,840	161,202	168,702
69,635	85,708	90,467	203,319	246,162	259,639	265,183	358,766	281,550
1,178,337	1,411,167	1,431,603	1,524,990	1,646,088	1,707,092	1,760,842	1,806,751	1,841,174
71,633	166,402	274,351	333,640	296,982	252,982	238,958	247,249	257,538
1,249,970	1,577,569	1,705,954	1,858,630	1,943,070	1,960,074	1,999,800	2,054,000	2,098,712
88,097	94,301	121,628	140,805	159,605	162,066	176,536	260,913	288,927
3,500	8,326	12,350	18,184	22,700	31,233	33,784	32,335	37,448
3,000	3,500	4,443	4,615	3,601	4,576	4,500	4,500	4,700
								30,000
s								
1,341,567	1,680,196	1,839,932	2,017,619	2,125,375	2,153,373	2,210,120	2,347,248	2,425,087
1,995,045	2,298,166	2,343,227	2,425,350	2,438,641	2,364,316	2,344,742	2,422,288	2,425,087
FY 1999	FY 2000	FY 2001	FY 2002	FY 2003	FY 2004	FY 2005	FY 2006	
1,542,326	1,632,299	1,766,236	1,891,939	1,973,789	2,024,909	2,090,243	2,176,221	
87,120	91,859	95,709	99,724	102,597	106,930	110,381	117,109	
26,382	27,813	29,843	30,947	31,323	31,619	31,816	32,744	
26,382 29,623	27,813 30,491	29,843 30,486	30,947 31,165	31,323 31,114	31,619 30,774	31,816 30,392	32,744 31,039	
29,623	30,491	30,486	31,165	31,114	30,774	30,392	31,039	
29,623 2,390	30,491 2,411	30,486 2,406	31,165 2,406	31,114 2,390	30,774 2,376	30,392 2,343	31,039 2,394	
29,623 2,390 49,309	30,491 2,411 50,988	30,486 2,406 52,946	31,165 2,406 55,323	31,114 2,390 60,176	30,774 2,376 60,714	30,392 2,343 61,648	31,039 2,394 62,195	
29,623 2,390 49,309 9,391	30,491 2,411 50,988 9,531	30,486 2,406 52,946 9,803	31,165 2,406 55,323 9,876	31,114 2,390 60,176 5,553	30,774 2,376 60,714 5,643	30,392 2,343 61,648 5,586	31,039 2,394 62,195 5,668	
29,623 2,390 49,309 9,391 203,781 320,876	30,491 2,411 50,988 9,531 228,781 350,015	30,486 2,406 52,946 9,803 248,234 373,718	31,165 2,406 55,323 9,876 268,234 397,951	31,114 2,390 60,176 5,553 268,974 399,530	30,774 2,376 60,714 5,643 267,398	30,392 2,343 61,648 5,586 263,684 395,469	31,039 2,394 62,195 5,668 264,730	
29,623 2,390 49,309 9,391 203,781 320,876 1,950,322	30,491 2,411 50,988 9,531 228,781 350,015 2,074,173	30,486 2,406 52,946 9,803 248,234 373,718 2,235,663	31,165 2,406 55,323 9,876 268,234 397,951 2,389,614	31,114 2,390 60,176 5,553 268,974 399,530 2,475,916	30,774 2,376 60,714 5,643 267,398 398,524 2,530,363	30,392 2,343 61,648 5,586 263,684 395,469 2,596,093	31,039 2,394 62,195 5,668 264,730 398,770 2,692,100	
29,623 2,390 49,309 9,391 203,781 320,876 1,950,322 291,965	30,491 2,411 50,988 9,531 228,781 350,015 2,074,173 316,555	30,486 2,406 52,946 9,803 248,234 373,718 2,235,663 363,103	31,165 2,406 55,323 9,876 268,234 397,951	31,114 2,390 60,176 5,553 <u>268,974</u> 399,530 2,475,916 373,745	30,774 2,376 60,714 5,643 267,398 398,524 2,530,363 391,351	30,392 2,343 61,648 5,586 263,684 395,469 2,596,093 388,974	31,039 2,394 62,195 5,668 264,730 398,770 2,692,100 353,210	
29,623 2,390 49,309 9,391 203,781 320,876 1,950,322 291,965 2,242,287	30,491 2,411 50,988 9,531 228,781 350,015 2,074,173 316,555 2,390,728	30,486 2,406 52,946 9,803 248,234 373,718 2,235,663 363,103 2,598,766	31,165 2,406 55,323 9,876 268,234 397,951 2,389,614 369,487 2,759,101	31,114 2,390 60,176 5,553 268,974 399,530 2,475,916 373,745 2,849,661	30,774 2,376 60,714 5,643 267,398 398,524 2,530,363 391,351 2,921,714	30,392 2,343 61,648 5,586 263,684 395,469 2,596,093 388,974 2,985,067	31,039 2,394 62,195 5,668 264,730 398,770 2,692,100	
29,623 2,390 49,309 9,391 203,781 320,876 1,950,322 291,965	30,491 2,411 50,988 9,531 228,781 350,015 2,074,173 316,555	30,486 2,406 52,946 9,803 248,234 373,718 2,235,663 363,103	31,165 2,406 55,323 9,876 268,234 397,951 2,389,614 369,487	31,114 2,390 60,176 5,553 <u>268,974</u> 399,530 2,475,916 373,745	30,774 2,376 60,714 5,643 267,398 398,524 2,530,363 391,351	30,392 2,343 61,648 5,586 263,684 395,469 2,596,093 388,974	31,039 2,394 62,195 5,668 264,730 398,770 2,692,100 353,210 3,045,310	
29,623 2,390 49,309 9,391 203,781 320,876 1,950,322 291,965 2,242,287 334,576 39,960	30,491 2,411 50,988 9,531 228,781 350,015 2,074,173 316,555 2,390,728 364,630 39,960	30,486 2,406 52,946 9,803 248,234 373,718 2,235,663 363,103 2,598,766 428,984 43,114	31,165 2,406 55,323 9,876 268,234 397,951 2,389,614 369,487 2,759,101 458,168 43,114	31,114 2,390 60,176 5,553 268,974 399,530 2,475,916 373,745 2,849,661 536,894 48,903	30,774 2,376 60,714 5,643 267,398 398,524 2,530,363 391,351 2,921,714 575,402 52,845	30,392 2,343 61,648 5,586 263,684 395,469 2,596,093 388,974 2,985,067 608,936 62,389	31,039 2,394 62,195 5,668 264,730 398,770 2,692,100 353,210 3,045,310 606,324 <sup>2</sup> 75,101 <sup>2</sup>	
29,623 2,390 49,309 9,391 203,781 320,876 1,950,322 291,965 2,242,287 334,576 39,960 4,700	30,491 2,411 50,988 9,531 228,781 350,015 2,074,173 316,555 2,390,728 364,630 39,960 4,700	30,486 2,406 52,946 9,803 248,234 373,718 2,235,663 363,103 2,598,766 428,984	31,165 2,406 55,323 9,876 268,234 397,951 2,389,614 369,487 2,759,101 458,168 43,114 5,700	31,114 2,390 60,176 5,553 268,974 399,530 2,475,916 373,745 2,849,661 536,894 48,903 5,900	30,774 2,376 60,714 5,643 267,398 398,524 2,530,363 391,351 2,921,714 575,402	30,392 2,343 61,648 5,586 263,684 395,469 2,596,093 388,974 2,985,067 608,936 62,389 6,225	31,039 2,394 62,195 5,668 264,730 398,770 2,692,100 353,210 3,045,310 606,324 <sup>2</sup>	
29,623 2,390 49,309 9,391 203,781 320,876 1,950,322 291,965 2,242,287 334,576 39,960 4,700 30,000	30,491 2,411 50,988 9,531 228,781 350,015 2,074,173 316,555 2,390,728 364,630 39,960	30,486 2,406 52,946 9,803 248,234 373,718 2,235,663 363,103 2,598,766 428,984 43,114 5,500	31,165 2,406 55,323 9,876 268,234 397,951 2,389,614 369,487 2,759,101 458,168 43,114	31,114 2,390 60,176 5,553 268,974 399,530 2,475,916 373,745 2,849,661 536,894 48,903	30,774 2,376 60,714 5,643 267,398 398,524 2,530,363 391,351 2,921,714 575,402 52,845 5,900	30,392 2,343 61,648 5,586 263,684 395,469 2,596,093 388,974 2,985,067 608,936 62,389	31,039 2,394 62,195 5,668 264,730 398,770 2,692,100 353,210 3,045,310 606,324 <sup>2</sup> 75,101 <sup>2</sup> 6,288	
29,623 2,390 49,309 9,391 203,781 320,876 1,950,322 291,965 2,242,287 334,576 39,960 4,700	30,491 2,411 50,988 9,531 228,781 350,015 2,074,173 316,555 2,390,728 364,630 39,960 4,700	30,486 2,406 52,946 9,803 248,234 373,718 2,235,663 363,103 2,598,766 428,984 43,114 5,500	31,165 2,406 55,323 9,876 268,234 397,951 2,389,614 369,487 2,759,101 458,168 43,114 5,700	31,114 2,390 60,176 5,553 268,974 399,530 2,475,916 373,745 2,849,661 536,894 48,903 5,900	30,774 2,376 60,714 5,643 267,398 398,524 2,530,363 391,351 2,921,714 575,402 52,845 5,900	30,392 2,343 61,648 5,586 263,684 395,469 2,596,093 388,974 2,985,067 608,936 62,389 6,225	31,039 2,394 62,195 5,668 264,730 398,770 2,692,100 353,210 3,045,310 606,324 <sup>2</sup> 75,101 <sup>2</sup> 6,288	
	1,031,072 77,630 13,049 9,540 2,562 44,484 ———————————————————————————————————	1,031,072 1,235,481 77,630 89,978  13,049 15,687 9,540 13,380 2,562 4,235 44,484 52,406 69,635 85,708 1,178,337 1,411,167 71,633 166,402 1,249,970 1,577,569 88,097 94,301 3,500 8,326 3,000 3,500  S 1,341,567 1,680,196 1,995,045 2,298,166  FY 1999 FY 2000 1,542,326 1,632,299	1,031,072 1,235,481 1,276,185 77,630 89,978 64,951  13,049 15,687 17,195 9,540 13,380 19,205 2,562 4,235 5,038 44,484 52,406 49,029 69,635 85,708 90,467 1,178,337 1,411,167 1,431,603 71,633 166,402 274,351 1,249,970 1,577,569 1,705,954 88,097 94,301 121,628 3,500 8,326 12,350 3,000 3,500 4,443	1,031,072 1,235,481 1,276,185 1,251,660 77,630 89,978 64,951 70,011  13,049 15,687 17,195 20,965 9,540 13,380 19,205 26,092 2,562 4,235 5,038 5,161 44,484 52,406 49,029 48,659 100,558 69,635 85,708 90,467 203,319 1,178,337 1,411,167 1,431,603 1,524,990 71,633 166,402 274,351 333,640 1,249,970 1,577,569 1,705,954 1,858,630 88,097 94,301 121,628 140,805 3,500 8,326 12,350 18,184 3,000 3,500 4,443 4,615	1,031,072         1,235,481         1,276,185         1,251,660         1,325,462           77,630         89,978         64,951         70,011         74,464           13,049         15,687         17,195         20,965         22,834           9,540         13,380         19,205         26,092         27,406           2,562         4,235         5,038         5,161         5,285           44,484         52,406         49,029         48,659         49,471           -         -         -         100,558         136,186           69,635         85,708         90,467         203,319         246,162           1,178,337         1,411,167         1,431,603         1,524,990         1,646,088           71,633         166,402         274,351         333,640         296,982           1,249,970         1,577,569         1,705,954         1,858,630         1,943,070           88,097         94,301         121,628         140,805         159,605           3,500         8,326         12,350         18,184         22,700           3,000         3,500         4,443         4,615         3,601           15s           1,995,045	1,031,072 1,235,481 1,276,185 1,251,660 1,325,462 1,370,421 77,630 89,978 64,951 70,011 74,464 77,032  13,049 15,687 17,195 20,965 22,834 23,349 9,540 13,380 19,205 26,092 27,406 27,479 2,562 4,235 5,038 5,161 5,285 5,048 44,484 52,406 49,029 48,659 49,471 49,709 1,884 4,980 8,594 100,558 136,186 145,460 69,635 85,708 90,467 203,319 246,162 259,639 1,178,337 1,411,167 1,431,603 1,524,990 1,646,088 1,707,092 71,633 166,402 274,351 333,640 296,982 252,982 1,249,970 1,577,569 1,705,954 1,858,630 1,943,070 1,960,074 88,097 94,301 121,628 140,805 159,605 162,066 3,500 8,326 12,350 18,184 22,700 31,233 3,000 3,500 4,443 4,615 3,601 4,576	1,031,072 1,235,481 1,276,185 1,251,660 1,325,462 1,370,421 1,417,641 77,630 89,978 64,951 70,011 74,464 77,032 78,018 13,049 15,687 17,195 20,965 22,834 23,349 23,360 9,540 13,380 19,205 26,092 27,406 27,479 26,271 2,562 4,235 5,038 5,161 5,285 5,048 2,348 44,484 52,406 49,029 48,659 49,471 49,709 49,260 — — — 1,884 4,980 8,594 9,104 — — — 100,558 136,186 145,460 154,840 69,635 85,708 90,467 203,319 246,162 259,639 265,183 1,178,337 1,411,167 1,431,603 1,524,990 1,646,088 1,707,092 1,760,842 71,633 166,402 274,351 333,640 296,982 252,982 238,958 1,249,970 1,577,569 1,705,954 1,858,630 1,943,070 1,960,074 1,999,800 88,097 94,301 121,628 140,805 159,605 162,066 176,536 3,500 8,326 12,350 18,184 22,700 31,233 33,784 3,000 3,500 4,443 4,615 3,601 4,576 4,500 1,995,045 2,298,166 2,343,227 2,425,350 2,438,641 2,364,316 2,344,742 1,542,326 1,632,299 1,766,236 1,891,939 1,973,789 2,024,909 2,090,243 1,542,326 1,632,299 1,766,236 1,891,939 1,973,789 2,024,909 2,090,243	1,031,072 1,235,481 1,276,185 1,251,660 1,325,462 1,370,421 1,417,641 1,368,639 77,630 89,978 64,951 70,011 74,464 77,032 78,018 79,346 13,049 15,687 17,195 20,965 22,834 23,349 23,360 24,768 9,540 13,380 19,205 26,092 27,406 27,479 26,271 28,270 2,562 4,235 5,038 5,161 5,285 5,048 2,348 2,348 44,484 52,406 49,029 48,659 49,471 49,709 49,260 133,088 1,884 4,980 8,594 9,104 9,090 1,884 4,980 8,594 9,104 9,090 100,558 136,186 145,460 154,840 161,202 69,635 85,708 90,467 203,319 246,162 259,639 265,183 358,766 1,178,337 1,411,167 1,431,603 1,524,990 1,646,088 1,707,092 1,760,842 1,806,751 71,633 166,402 274,351 333,640 296,982 252,982 238,958 247,249 1,249,970 1,577,569 1,705,954 1,858,630 1,943,070 1,960,074 1,999,800 2,054,000 88,097 94,301 121,628 140,805 159,605 162,066 176,536 260,913 3,500 8,326 12,350 18,184 22,700 31,233 33,784 32,335 3,000 3,500 4,443 4,615 3,601 4,576 4,500 4,500

<sup>&</sup>lt;sup>1</sup>Total IHS appropriations.
<sup>2</sup>Estimated collections.
<sup>3</sup>Total dollars available to spend.
<sup>4</sup>Constant 2001 dollars based on annual Consumer Price Index-Workforce (CPI-W) for medical care, 1990-2006 where 2001 is index year.
<sup>4</sup>Constant 2001 dollars based on Bureau of Economic Analysis, National Income and Product Accounts Table 1.1.2 Implicit Price Deflators for Gross Domestic Product, line 23, Nondefense, Government Consumption expenditures and gross investment, recentered where 2001 is index year.

As of October 2007, all IHS hospitals, eligible IHS-operated health centers, and Regional Youth Treatment Centers were accredited by the Joint Commission, Centers for Medicare and Medicaid Services (CMS), and Accreditation Association for Ambulatory Healthcare (AAAHC).



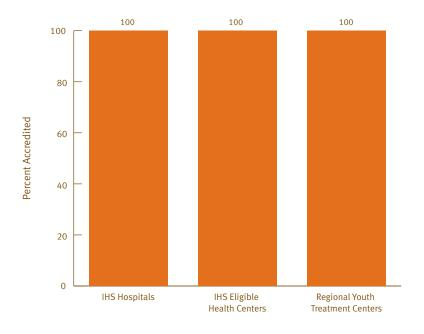


Table 1.7 Accreditation Status of Hospitals, Health Centers, and Regional Youth Treatment Centers, October 2007

Type of Facility	Total	Accredited <sup>1</sup>	Not Accredited	Percent Accredited
IHS Hospitals	35	35	0	100
IHS Eligible Health Centers	48 <sup>2</sup>	48	0	100
Regional Youth Treatment Centers <sup>3</sup>	11	114	0	100

<sup>&</sup>lt;sup>1</sup>Accrediting bodies are Joint Commission, Centers for Medicare and Medicaid Services (CMS), Accreditation Assoication for

NOTE: IHS no longer tracks Tribal Hospitals.

Ambulatory Healthcare (AAAHC).

\*Excludes health centers not eligible for accreditation survey and those under Tribal management pursuant to P.L. 93-638.

\*Provide alcohol and substance abuse treatment.

\*Accreditation of these facilities is a combination of Joint Commission and the Commission on Accreditation of Rehabilitation

Facilities (CARF).

One hundred percent of health center laboratories and 100 percent of hospital laboratories operated by the Indian Health Service were accredited as of October 2007.



### Table 1.8 Indian Health Service Laboratory Accreditation Status, October 2007

IHS H	OSPITAL LABO	RATORIES	IHS HEALTH CENTER LABORATORIES			
Total	Accredited <sup>1</sup>	Percent Accredited	Total	Accredited <sup>1</sup>	Percent Accredited	
35	35	100	48	48	100	
8	8	100	5	5	100	
-	-	-	-	_	-	
5	5	100	4	4	100	
2	2	100	1	1	100	
3	3	100	9	9	100	
_	_	_	_	_	_	
_	_	_	2	2	100	
6	6	100	4	4	100	
4	4	100	11	11	100	
6	6	100	4	4	100	
_	_	_	7	7	100	
1	1	100	1	1	100	
	Total  35 8 5 2 3 6 4 6	Total         Accredited¹           35         35           8         8           -         -           5         5           2         2           3         3           -         -           6         6           4         4           6         6           -         -           -         -	Total         Accredited¹         Accredited¹           35         35         100           8         8         100           -         -         -           5         5         100           2         2         100           3         3         100           -         -         -           -         -         -           6         6         100           4         4         100           6         6         100           -         -         -	Total         Accredited¹ Accredited¹ Accredited         Total           35         35         100         48           8         8         100         5           -         -         -         -           5         5         100         4           2         2         100         1           3         3         100         9           -         -         -         -           -         -         -         -           6         6         100         4           4         4         100         11           6         6         100         4           -         -         -         7	Total         Accredited¹         Accredited¹         Total         Accredited¹           35         35         100         48         48           8         8         100         5         5           -         -         -         -         -           5         5         100         4         4           2         2         100         1         1           3         3         100         9         9           -         -         -         -         -           -         -         -         2         2           6         6         100         4         4           4         4         100         11         11           6         6         100         4         4           -         -         -         7         7	

<sup>1</sup>Laboratories hold a certificate of accreditation from the College of American Pathologists, the Joint Commission or the Commission on Laboratory Accreditation as mandated under the Clinical Laboratory Improvement Amendments (CLIA) of 1988. Excludes laboratories under Tribal management pursuant to P.L. 93-638.